Assembly Instructions

CARE INSTRUCTIONS:

TO BE ASSEMBLED ON A CLEAN, DRY AND SMOOTH SURFACE. WIPE CLEAN WITH A SOFT DAMP CLOTH. NEVER USE SCOURERS, ABRASIVES OR CHEMICAL SOLVENTS. CHECK AND TIGHTEN ALL PARTS REGULARLY. KEEP AWAY FROM MOISTURE AND DIRECT SUNLIGHT.STORE IN A DRY PLACE.FOR INDOOR USE ONLY.

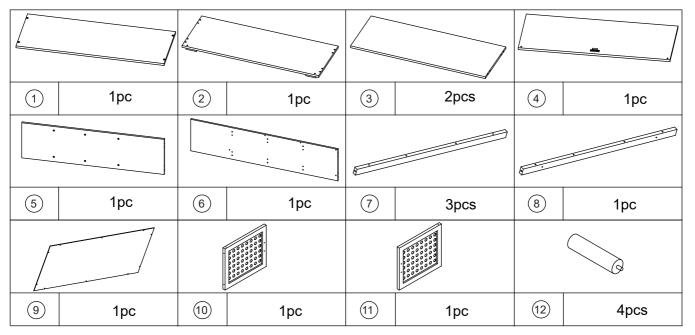
WARNING!

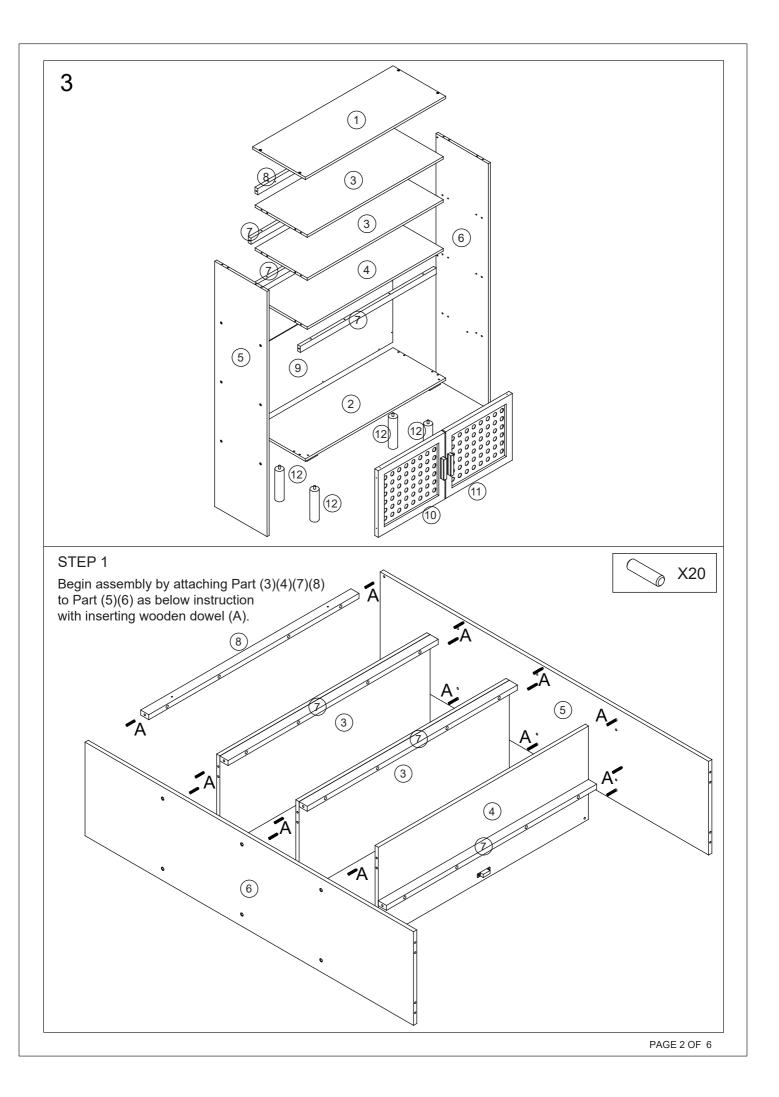
DO NOT STAND, SIT OR LEAN ON THIS UNIT. DO NOT USE THIS UNIT AS A STEP LADDER . ENSURE THIS UNIT IS USED ONLY ON A FLAT SURFACE. DO NOT USE THIS UNIT UNLESS ALL BOLTS AND SCREWS ARE FIRMLY SECURED. DO NOT PLACE HOT ITEMS SUCH AS COFFEE CUPS DIRECTLY ON THE SURFACE OF THIS FURNITURE ITEM. THIS PRODUCT CONTAINS SMALL PARTS AND SHARP POINTS, KEEP AWAY FROM CHILDREN AND BABIES. ADULT ASSEMBLY REQUIRED. A MILD ODOUR MAY BE PRESENT WHEN FIRST OPENING THIS CARTON. SIMPLY ALLOW TO AIR OUTSIDE AND THIS WILL FADE.

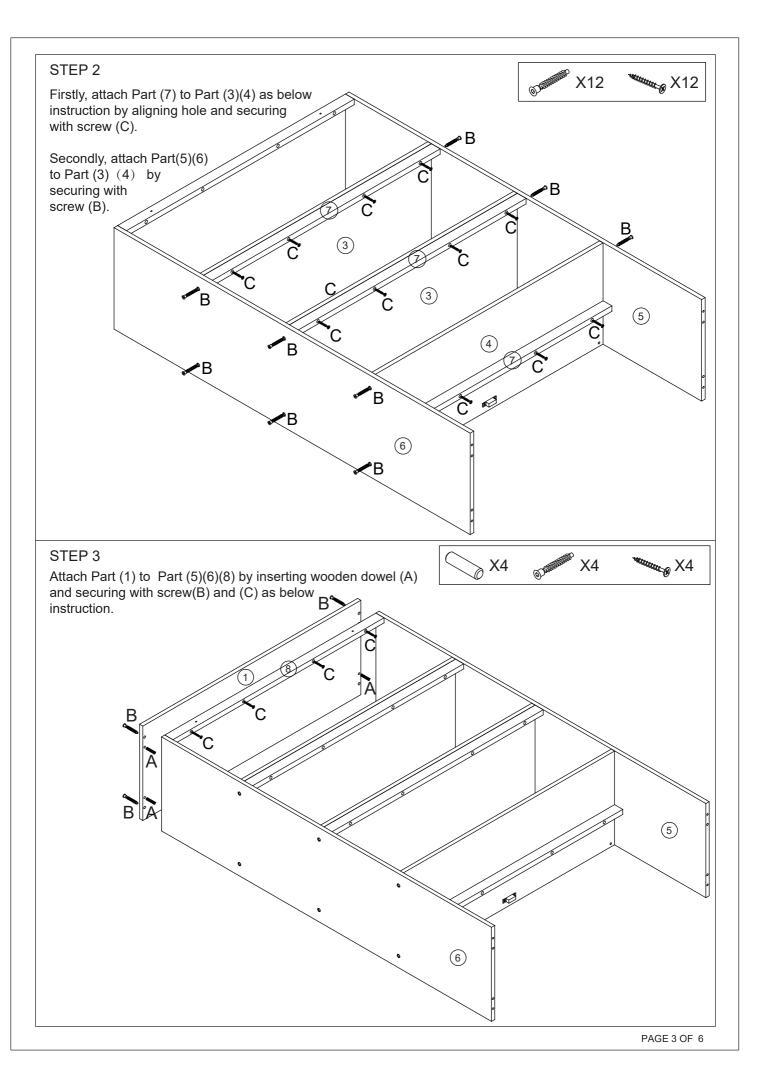
MAXIMUM SAFE LOAD: 15KG FOR EACH SHELF.

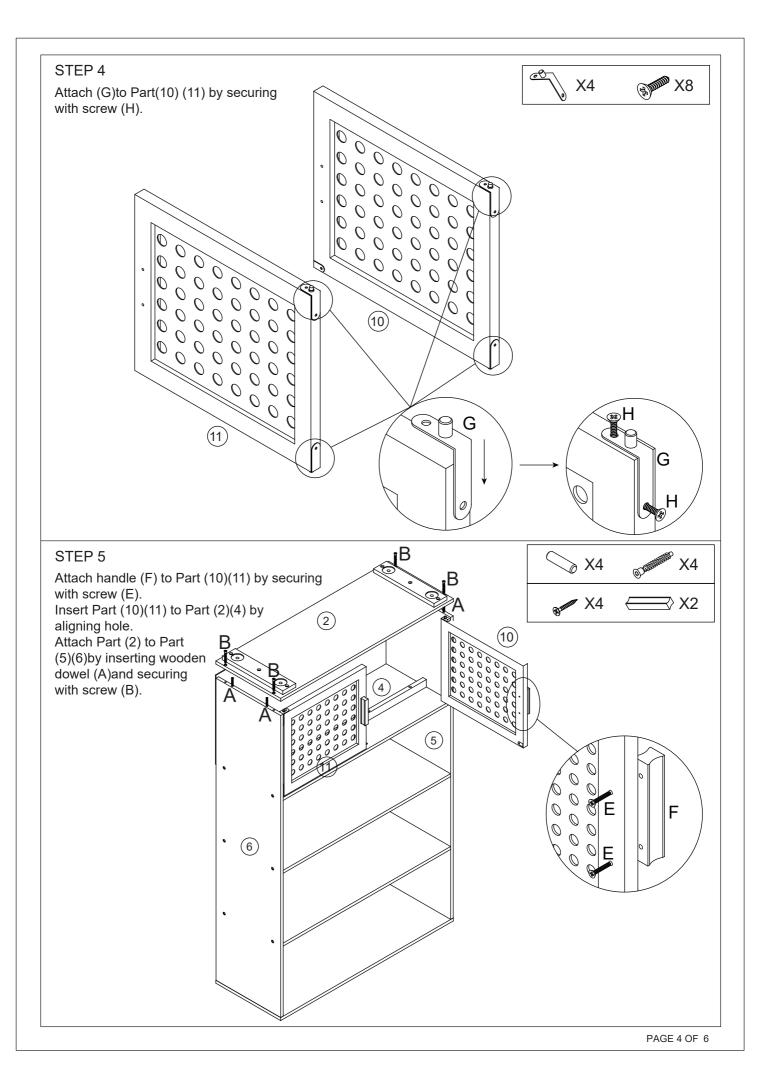
1 Hardware List												
		А	6x30mm	28pcs	O TAMAMAN	В	7x50mm	20pcs	ACCOLOGIC DA	С	M4x40mm	18pcs
		D	M3x12mm	10pcs	(1) IIIIIIII	E	M4x35mm	4pcs		F		2pcs
	g	G		4pcs	(Z)MMM	Н	M3x18mm	8pcs	\bigcirc	I		16pcs
	Ø	J		2pcs		к		2pcs		L		1рс

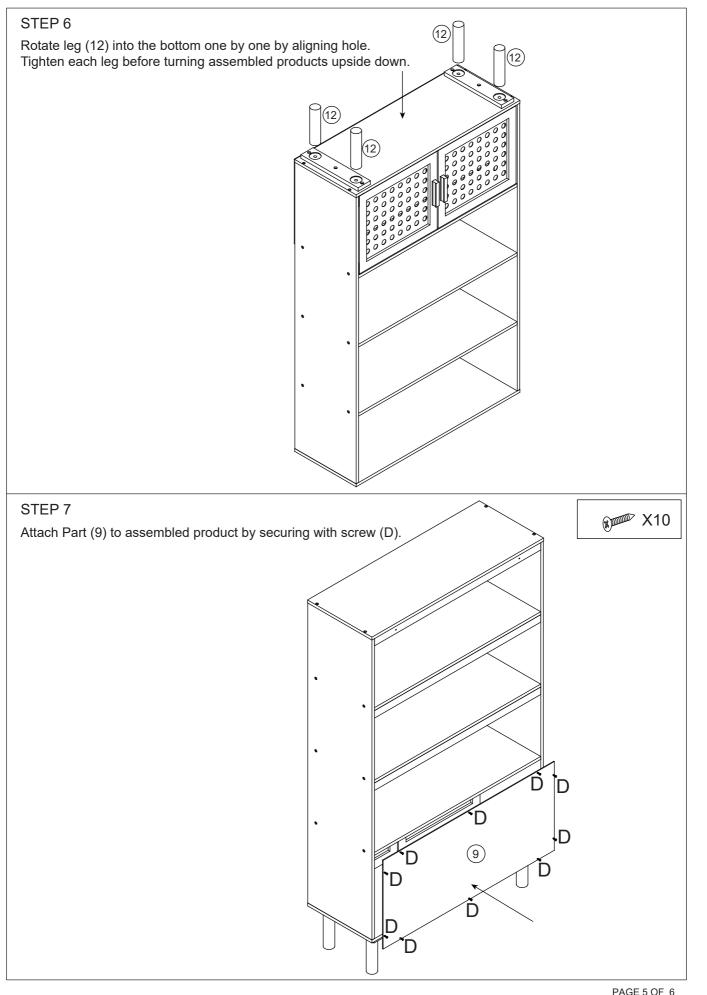
2 Parts List











PAGE 5 OF 6

